REFERENCE POINTS

Visual perspectives of reference points in a Ford Taurus

Reference Points

From the driver's seat, see some part of the vehicle, as it relates to some part of the roadway, to show where the vehicle is actually located on the roadway.



Right Side Limitation 3-6 inches from the curb

What is the point on the hood or dash where front lines up?



What is the point on the hood or dash where front lines up?



How far over the curb do you appear?




How far over the curb do you appear?





Rear Limitation 3-6 inches from curb



Rear Limitation 3-6 inches from curb

Rear window view, to the rear: Where is the "mark" ?



Rear window view, to the rear: Where is the "mark" ?



Rear window view, to the rear: Where is the "mark" ?



Find your mark on the door.





View from inside out right rear window.




View from inside out right rear window. Where is your mark?

Front Limitation





Note: License plate even with the curb.



Note: License plate even with the curb.

Distance from bottom of mirror to top of curb, right side, and where does the window ledge meet the curb?



Distance from bottom of mirror to top of curb, right side...



Distance from bottom of mirror to top of curb, right side, and where does the window ledge meet the curb?



Distance from bottom of mirror left side, to top of curb.



Distance from bottom of mirror left side, to top of curb.




And where it meets the window ledge?



And where it meets the window ledge?





Left Side Limitation

3 to 6 inches

Note: This car is NOT parallel to the curb both front and back.

Your reference point on the hood... bisecting the left headlight.



Your reference point on the hood... bisecting the left headlight.



How far over the curb do you appear?



How far over the curb do you appear?

